

WSEC 2018

nLight[®] Applications Guide





www.nlightcontrols.com



I nLight Lighting Controls Platform

It's not just smarter. It's easier.

nLight is a digital lighting controls solution that offers wired and wireless lighting controls that easily connect luminaires, sensors, and other control devices to create a digital network. The nLight platform of products enables ease in specification, installation, and ownership, making it the go-to digital lighting controls platform for specifiers, contractors, and building owners.



/ TABLE OF CONTENTS

- 04 Code Requirements for Common Building Spaces
- 05 How to Use This Guide
- 06 Enclosed Office Solutions
- 08 Open Plan Office Solutions
- 10 Conference Room Solutions
- 12 Classroom Solutions
- 14 Lobby Solutions
- 16 Corridor Solutions
- **18** Restroom Solutions
- 21 Stairwell Solutions
- 22 Warehouse Storage Solutions
- 23 Gymnasium Solutions
- 24 Parking Garage
- 25 Site Lighting
- 26 nLight Hybrid Networked Lighting Control
- 27 Requirements Overview
- 28 Emergency Lighting
- 29 nLight Enabled Luminaires



/ ABOUT

About WSEC

The Washington State Energy Code (WSEC) 2018 is a residential and commercial building energy code based on the International Energy Conservation Code (IECC) which has been adopted by many states and municipalities. The intention of this code is to reduce energy consumption by outlining design and construction requirements which include specific constraints for lighting controls. The use of lighting controls to synchronize light levels with daylight, occupancy, and multi-level control demand response capability are required in order to be compliant.

About This Guide


Acuity Brands[®] offers the nLight[®] WSEC Applications Guide as a reference of typical nLight layouts that help make code compliance quicker and easier. The Acuity Brands Design Services Team is also available to support engineers and contractors with detailed design, submittal, and installation. For additional information, please contact your Acuity Brands Sales Representative.

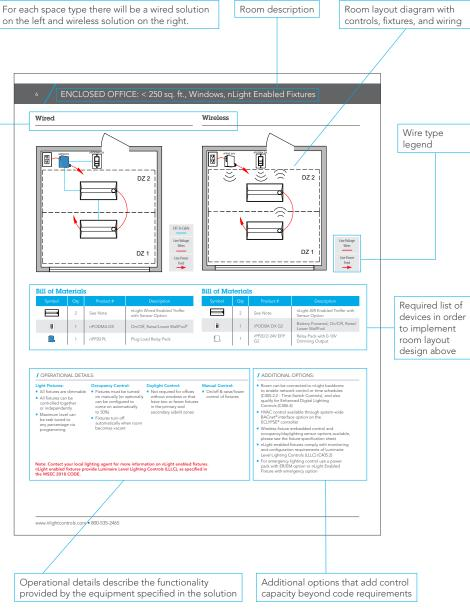
About nLight

A Single Lighting Controls Platform for Indoor & Outdoor Spaces

nLight[®] is a distributed intelligence, lighting control platform that offers wired and wireless control products. Luminaires, sensors, switches, and other control devices create one solution that aids in code compliance, energy reduction, and advanced network capabilities. Ideal for any application, small to large, indoor to outdoor, nLight offers lighting controls that scale from one room to an entire floor, from one floor to an entire building, and from one building to an entire campus. The chart below is an overview of the Code Requirements for Common Building Spaces. Please use this information as a guide. For specific code requirements please refer to the WSEC code.

										Sp	асе Туре		
	Control Requirement*	Code Provision ³	Code Summary ¹	Enclosed Office	Open Plan Office	Conference, Meeting, Multipurpose Room	Classroom, Lecture Hall, Training Room	Lobby	Corridor	Public Restroom	Private Restroom	Storage	Non-Exit Stairwell
	Manual-On or AutoOn ≤ 50%	C405.2.1.1.2	Automatically controlled spaces must be controlled to automatically turn the lighting on to not more than 50% power.	~		~	•						
	Full Automatic-On	C405.2.1.1.2	Automatically controlled spaces are allowed to turn on to full.					<	~	•	•		•
	Full Auto-Off via Occupancy Sensor	C405.2.1.1.1	Fixtures must automatically turn off within 20 minutes of all occupants leaving the space.	~	~	•	✓	<	~	~	~	•	
On-Off Control	Time-Switch Controls (via System Controller)	C405.2.2	Each area of the building not provided with occupant sensor controls shall be provided with time switch controls. These areas must also be provided with a manual override switch.									(or)	
	Auto-Off ≤ 50%	C405.2.1.2	Occupancy sensors shall automatically reduce lighting in ware- house storage aisle-ways and open areas by $\leq 50\%$									and	
	Light Reduction Controls	C405.2.3.1	Spaces shall have a manual control that allows the occupant to reduce the connected lighting load uniformly by not less than 50%.		•								•
	Manual Control (Local Switch)	C405.2.3	Areas shall incorporate a manual control to allow occupants to turn fixtures off.	~	(or)	•	•	•	~	✓2	√ ²		(or)
	Receptacle (i.e., Plug Load) Control	C405.10	50% of all receptacles shall be controlled by the occ sensor or time switch.	~	~	~	•						
Daylight Control	Daylight- Responsive Controls	C405.2.4 & C405.2.4.1	Daylight-responsive controls shall be provided within each space with sidelight and toplight daylight zones totaling > 150W with more than two general lighting fixtures	•	~	•	•	•	~	~	~		~
Exterior Control	Exterior Lighting Controls	C405.2.6	C405.2.6.1 Daylight shutoff C405.2.6.2 Facade and landscape C405.2.6.3 Lighting setback C405.2.6.4 Exterior time- switch control function										

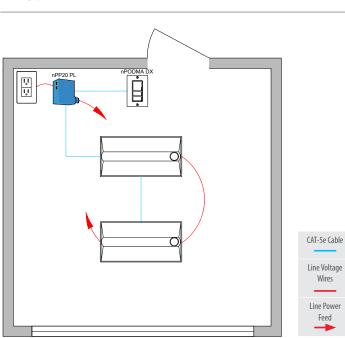


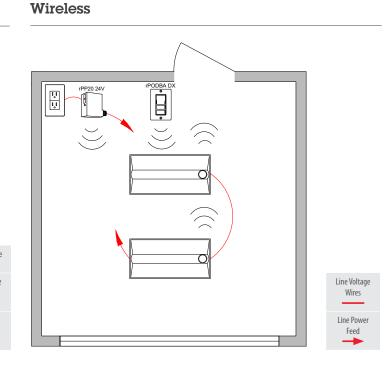


Notes:

- This summary is for general information purposes only and is provided without any warranty as to accuracy, completeness, or otherwise. The user should read the applicable code sections for more complete and detailed descriptions of code requirements and exceptions and should consult with a professional engineer or other competent advisor before making any decision or taking any action based on this summary.
- 2. While energy code is required, safety may preclude the use of a manual controls in these spaces.
- 3. Lighting systems shall be provided with controls that comply with one of the following: Luminaire Level Lighting Control (LLLC) that comply with C405.2.1, C405.2.3, and C405.2.5 OR C405.2.1 through C405.2.7.
- 4. Exterior lighting control requirements apply to roof areas.

ENCLOSED OFFICE: < 250 sq. ft., Windows, nLight Enabled Fixtures





Bill of Materials

Symbol	Qty	Product #	Description
	2	See Note	nLight Wired Enabled Troffer with Sensor Option
Ė	1	nPODMA DX	On/Off, Raise/Lower WallPod®
1	1	nPP20 PL	Plug Load Relay Pack

Bill of Materials

Symbol	Qty	Product #	Description
	2	See Note	nLight AIR Enabled Troffer with Sensor Option
	1	rPODBA DX G2	Battery Powered, On/Off, Raise/ Lower WallPod
Ĺ,	1	rPP20 24V EFP G2	Plug Load Relay Pack

OPERATIONAL DETAILS:

Light Fixtures:

- All fixtures are dimmable
 All fixtures can be
- All fixtures can be controlled together or independently
- Maximum level can be task tuned to any percentage via programming

the WSEC 2018 CODE.

Occupancy Control: Fixtures must be turned

- on manually (or optionally can be configured to come on automatically to 50%) Fixtures turn off
- Fixtures turn off automatically when room becomes vacant

Note: Contact your local lighting agent for more information on nLight enabled fixtures.

nLight enabled fixtures provide Luminaire Level Lighting Controls (LLLC), as specified in

- Plug load turns on automatically
- Daylight Control:Not required for offices without windows or that

in the primary and

have two or fewer fixtures

secondary sidelit zones

Manual Control:

 On/off & raise/lower control of fixtures

ADDITIONAL OPTIONS:

- Room can be connected to nLight backbone to enable network control or time schedules (C405.2.2 - Time-Switch Controls), and also qualify for Enhanced Digital Lighting Controls (C406.4)
- HVAC control available through system-wide BACnet[®] interface option on the ECLYPSE[®] controller
- Wireless fixture embedded control and occupancy/daylighting sensor options available, please see the fixture specification sheet
- nLight enabled fixtures comply with monitoring and configuration requirements of Luminaire Level Lighting Controls (LLLC) (C405.2)
- For emergency lighting control use a power pack with ER/EM option or nLight Enabled Fixture with emergency option
- Daylight zone controls are required if total proposed power is greater than 35% of the total power allowance as per C405.4.2 (C405.2.4)

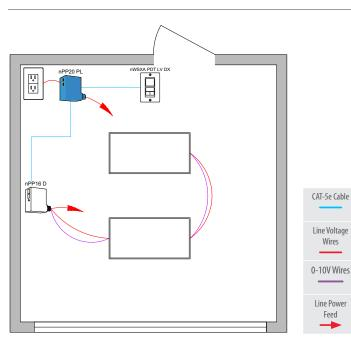
6

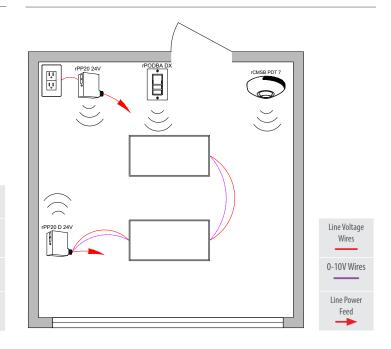
Wired

ENCLOSED OFFICE: < 250 sq. ft., Windows, 0-10V Dimming Fixtures

Wireless

Wired





Bill of Materials

Symbol	Qty	Product #	Description
	1	nPP16 D EFP	Relay Pack with 0-10V Dimming Output
	1	nWSXA PDT LV DX	Wall Switch Occupancy Sensor with On/Off, Raise/Lower
	1	nPP20 PL	Plug Load Relay Pack

Bill of Materials

Manual Control:

On/off & raise/lower

control of fixtures

Symbol	Qty	Product #	Description
Ē,	1	rPP20 D 24V EFP G2	Relay Pack with 0-10V Dimming Output
	1	rPP20 24V EFP G2	Plug Load Relay Pack
	1	rPODBA DX G2	Battery Powered, On/Off, Raise/ Lower WallPod
	1	rCMSB PDT 7 G2	Battery Powered Occupancy and Daylight Sensor

/ OPERATIONAL DETAILS:

Light Fixtures:

- All fixtures are dimmable All fixtures are controlled together
- Maximum level can be task tuned to any percentage via programming

Daylight Control:

Fixtures must be turned on manually (or optionally can be configured to come on automatically to 50%)

- Fixtures turn off automatically when room becomes vacant
- Plug load turns on automatically

Occupancy Control:

 Not required for offices without windows or that have two or fewer fixtures in the primary and secondary sidelit zones

ADDITIONAL OPTIONS:

- Room can be connected to nLight backbone to enable network control or time schedules (C405.2.2 - Time-Switch Controls), and also qualify for Enhanced Digital Lighting Controls (C406.4)
- HVAC control available through system-wide BACnet® interface option on the ECLYPSE® controller
- For emergency lighting control use a power pack with ER/EM option or nLight Enabled Fixture with emergency option
- Daylight zone controls are required if total proposed power is greater than 35% of the total power allowance as per C405.4.2 (C405.2.4)

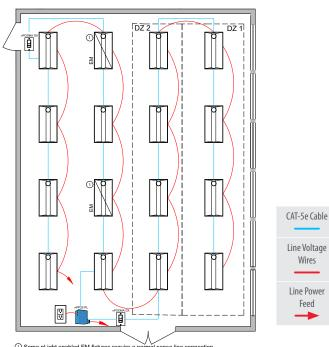
WSEC 2018: nLight Applications Guide

OPEN PLAN OFFICE: > 300 sq. ft., nLight Enabled Fixtures

Wires

Feed

Wired

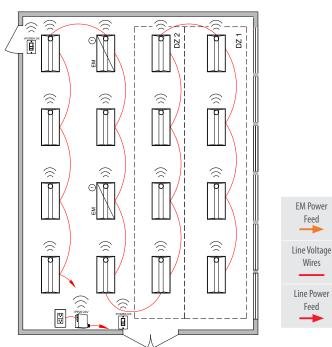


O Some nLight enabled EM fixtures require a normal sense line connection. Wiring shown assumes battery backup emergency option. See fixture spec sheets for details

Bill of Materials

Symbol	Qty	Product #	Description
	14	See Note	nLight Wired Enabled Troffer with Sensor Option
	2	See Note	nLight Wired Enabled Troffer with Battery Option (typical) and Sensor Option
	2	nPODMA DX	On/Off, Raise/Lower WallPod
	1	nPP20 PL	Plug Load Relay Pack

Wireless



① Some nLight enabled EM fixtures require a normal sense line connection. Wiring shown assumes battery backup emergency option. See fixture spec sheets for details

Bill of Materials

Symbol	Qty	Product #	Description
	14	See Note	nLight AIR Enabled Troffer with Sensor Option
	2	See Note	nLight AIR Enabled Troffer with Sensor and EM Option
	2	rPODBA DX G2	Battery Powered, On/Off, Raise/Lower WallPod
<u> </u>	1	rPP20 24V EFP G2	Plug Load Relay Pack

/ OPERATIONAL DETAILS:

Light Fixtures:

- All fixtures are dimmable All fixtures are controlled together or independently
- Maximum level can be task tuned to any percentage via programming

Occupancy Control:

- Fixtures must be turned on manually (or optionally can be configured to come on automatically to 50%)
- Eixtures turn off automatically when room becomes vacant
- General lighting must be controlled in zones not greater than 600 sq. ft.

Plug load turns on

automatically

Daylight Control:

- Smooth continuous
- dimming Custom grouping of fixtures into separate daylight zones (max. number zones = number of fixtures)
- Not required for offices without windows or that have two or fewer fixtures in the primary and secondary sidelit zones

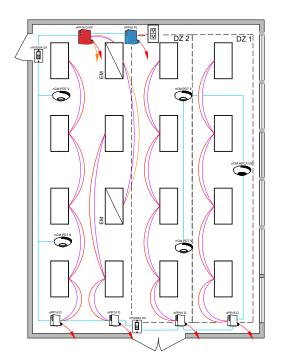
Manual Control:

- On/off & raise/lower control of fixtures
- ADDITIONAL OPTIONS:
- Room can be connected to nLight backbone to enable network control or time schedules (C405.2.2 - Time-Switch Controls), and also qualify for Enhanced Digital Lighting Controls (C406.4)
- HVAC control available through system-wide BACnet® interface option on the ECLYPSE controller
- Wireless fixture embedded control and occupancy/ daylighting sensor options available, please see the fixture specification sheet
- nLight enabled fixtures comply with monitoring and configuration requirements of Luminaire Level Lighting Controls (LLLC) (C405.2)
- Occupant sensor controls in open plan office spaces less than 300 sq. ft. in area shall comply with Section C405.2.1

Note: Contact your local lighting agent for more information on nLight enabled fixtures. nLight enabled fixtures provide Luminaire Level Lighting Controls (LLLC), as specified in the WSEC 2018 CODE.

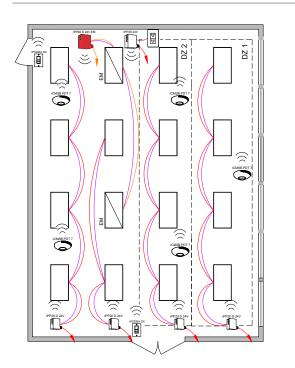
OPEN PLAN OFFICE: > 300 sq. ft., 0-10V Dimming Fixtures

Wired





Wireless





Bill of Materials

Symbol	Qty	Product #	Description			
	4	nPP16 D EFP	Relay Pack with 0-10V Dimming Output			
	1	nPP16 D ER EFP	Emergency Relay Pack with 0-10V Dimming Output			
ů L	2	nPODMA DX	On/Off, Raise/Lower WallPod			
	4	nCM PDT 9 RJB	Occupancy Sensor			
\bigcirc	1	nCM ADCX DZ RJB	Dual Zone Daylight Sensor			
	1	nPP20 PL	Plug Load Relay Pack			

Bill of Materials

Symbol	Qty	Product #	Description
ß	4	rPP20 D 24V EFP G2	Relay Pack with 0-10V Dimming Output
	1	rPP20 D 24V EM EFP G2	Emergency Relay Pack with 0-10V Dimming Output
	2	rPODBA DX G2	Battery Powered, On/Off, Raise/Lower WallPod
0	5	rCMSB PDT 7 G2	Battery Powered Occupancy and Daylight Sensor
ß	1	rPP20 24V EFP G2	Plug Load Relay Pack

OPERATIONAL DETAILS:

Light Fixtures:

- All fixtures are dimmableEach row controlled independently
- Maximum level can be task tuned to any percentage via programming
- **Occupancy Control:**
- Fixtures must be turned on manually (or optionally can be configured to come on automatically to 50%)
 - Fixtures turn off automatically when room becomes vacant
 - General lighting must be controlled in zones not greater than 600 sq. ft.
 - Plug load turns on automatically

Manual Control:

On/off & raise/lower

control of fixtures

 Smooth continuous dimming

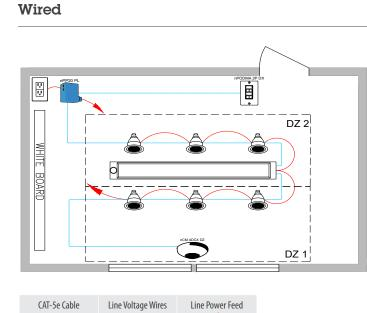
Daylight Control:

- Daylight zones defined by rows
- Not required for offices without windows or that have two or fewer fixtures in the primary and secondary sidelit zones

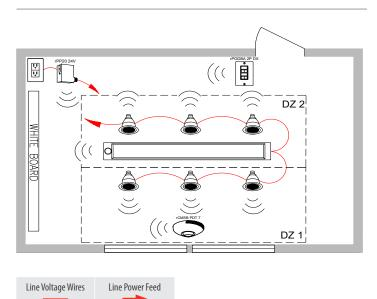
ADDITIONAL OPTIONS:

- Room can be connected to nLight backbone to enable network control or time schedules (C405.2.2 - Time-Switch Controls), and also qualify for Enhanced Digital Lighting Controls (C406.4)
- HVAC control available through system-wide BACnet[®] interface option on the ECLYPSE controller
- Occupant sensor controls in open plan office spaces less than 300 sq. ft. in area shall comply with Section C405.2.1

CONFERENCE ROOM with nLight Enabled Fixtures



Wireless



Bill of Materials

Symbol	Qty	Product #	Description
0	1	See Note	nLight Wired Enabled Linear Fixture with Sensor Option
٢	6	See Note	nLight Wired Enabled Downlight Fixture
	1	nPODMA 2P DX	2-Pole, On/Off, Raise/Lower WallPod
	1	nPP20 PL	Plug Load Relay Pack
	1	nCM ADCX DZ RJB	Dual Zone Daylight Sensor

Bill of Materials

Symbol	Qty	Product #	Description
0	1	See Note	nLight AIR Enabled Linear Fixture with Sensor Option
٢	6	See Note	nLight AIR Enabled Downlight Fixture
	1	rPODBA 2P DX G2	Battery Powered, 2-Pole, On/ Off, Raise/Lower WallPod
	1	rPP20 24V EFP G2	Plug Load Relay Pack
	1	rCMSB PDT 7 G2	Battery Powered Occupancy and Daylight Sensor

OPERATIONAL DETAILS:

Light Fixtures:

- All fixtures are dimmable Fixtures must be
- Maximum level can be task tuned to any percentage via programming
- A/V zone can be programmed to control two fixtures in front of the whiteboard

Occupancy Control:

- turned on manually (or optionally can be configured to come on automatically to 50%)
- Fixtures turn off automatically when room becomes vacant
- Plug load turns on automatically

Daylight Control:

- Smooth continuous dimming
- Custom grouping of fixtures into separate daylight zones (max number zones = number of fixtures)
- Not required for areas without windows or that have two or fewer fixtures in the primary and secondary sidelit zones

Manual Control:

- On/off & raise lower control of two zones of fixtures
 - - Digital Lighting Controls (C406.4) HVAC control available through system-wide BACnet® interface option on the ECLYPSE controller

ADDITIONAL OPTIONS:

• Wireless fixture embedded control and occupancy/ daylighting sensor options available, please see the fixture specification sheet

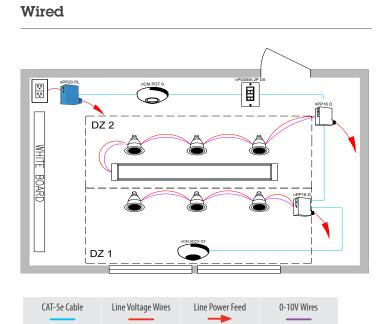
Time-Switch Controls), and also qualify for Enhanced

Room can be connected to nLight backbone to enable network control or time schedules (C405.2.2 -

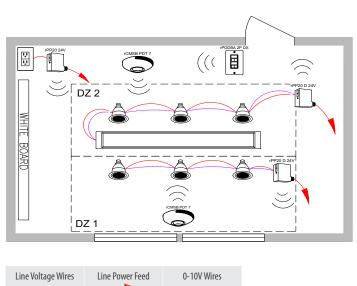
- nLight enabled fixtures comply with monitoring and configuration requirements of Luminaire Level Lighting Controls (LLLC) (C405.2)
- For emergency lighting control use a power pack with ER/EM option or nLight Enabled Fixture with emergency option

Note: Contact your local lighting agent for more information on nLight enabled fixtures. nLight enabled fixtures provide Luminaire Level Lighting Controls (LLLC), as specified in the WSEC 2018 CODE.

CONFERENCE ROOM with 0-10V Dimming Fixtures



Wireless



Bill of Materials

Symbol	Qty	Product #	Description
	2	nPP16 D EFP	Relay Pack with 0-10V Dimming Output
	1	nPODMA 2P DX	2-Pole, On/Off, Raise/ Lower WallPod
	1	nCM PDT 9 RJB	Occupancy Sensor
\bigcirc	1	nCM ADCX DZ RJB	Dual Zone Daylight Sensor
	1	nPP20 PL	Plug Load Relay Pack

Bill of Materials

Manual Control:

of fixtures

On/off & raise lower

control of two zones

Symbol	Qty	Product #	Description
Ľ,	2	rPP20 D 24V EFP G2	Relay Pack with 0-10V Dimming Output
Ė	1	rPODBA 2P DX G2	Battery Powered, 2-Pole, On/ Off, Raise/Lower WallPod
	2	rCMSB PDT 7 G2	Battery Powered Occupancy and Daylight Sensor
<u>[]</u>	1	rPP20 24V EFP G2	Plug Load Relay Pack

OPERATIONAL DETAILS:

Light Fixtures:

- All fixtures are dimmable Fixtures must be
- Maximum level can be task tuned to any percentage via programming
- Occupancy Control: Fixtures must be turned on manually (or optionally can be configured to come on
- configured to come on automatically to 50%)
 Fixtures turn off automatically when roor
- automatically when room becomes vacant Plug load turns on
- automatically

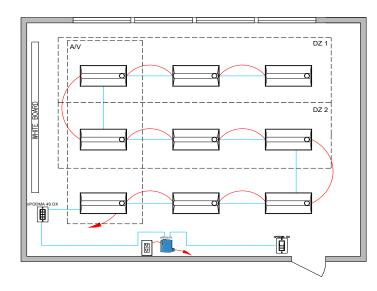
- Daylight Control:
- Smooth continuous dimming
- Daylight zones defined by rows
- Not required for areas without windows or that have two or fewer fixtures in the primary and secondary sidelit zones

ADDITIONAL OPTIONS:

- Room can be connected to nLight backbone to enable network control or time schedules (C405.2.2 -Time-Switch Controls), and also qualify for Enhanced Digital Lighting Controls (C406.4)
- HVAC control available through system-wide BACnet[®] interface option on the ECLYPSE controller
- For emergency lighting control use a power pack with ER/EM option or nLight Enabled Fixture with emergency option

CLASSROOM with nLight Enabled Fixtures

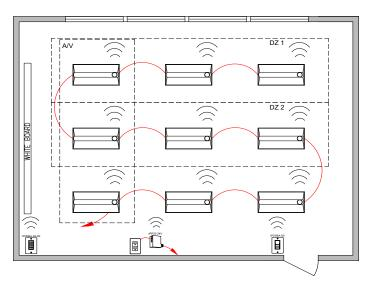
Wired



CAT-5e Cable

Line Voltage Wires Line Power Feed

Wireless



Line Voltage Wires Line Power Feed

Bill of Materials

Symbol	Qty	Product #	Description
	9	See Note	nLight Wired Enabled Troffer with Sensor Option
¢	1	nPODMA DX	On/Off, Raise/Lower WallPod
	1	nPP20 PL	Plug Load Relay Pack
I	1	nPODMA 4S DX	Teacher Station — 4 Scene Control with Master On/Off & Raise/Lower

Bill of Materials

Manual Control:

control of

entire room

preset scenes

On/off & raise/lower

Teacher station with 4

Symbol	Qty	Product #	Description
	9	See Note	nLight AIR Enabled Troffer with Sensor Option
Ļ	1	rPODBA DX G2	Battery Powered, On/Off, Raise/Lower WallPod
Ē	1	rPODBA 4S DX G2	Teacher Station — Battery Powered 4 Scene Control with Master On/Off & Raise/Lower
	1	rPP20 24V EFP G2	Plug Load Relay Pack

OPERATIONAL DETAILS:

Light Fixtures:

- All fixtures are dimmable
- All fixtures are controlled together or
- Maximum level can be task tuned to any percentage via
- be task tuned to any percentage via programming becomes vacant
 - Plug load turns on automatically

Occupancy Control:

turned on manually

(or optionally can be

configured to some on

automatically to 50%)

Fixtures must be

Daylight Control:

- Smooth continuous dimming
- Custom grouping of fixtures into separate daylight zones (max number zones = number of fixtures)
- Not required for areas without windows or that have two or fewer fixtures in the primary and secondary sidelit zones

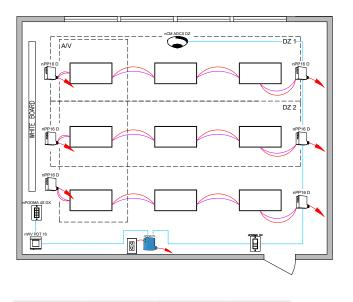
ADDITIONAL OPTIONS:

- Room can be connected to nLight backbone to enable network control or time schedules (C405.2.2 - Time-Switch Controls), and also qualify for Enhanced Digital Lighting Controls (C406.4)
- HVAC control available through system-wide BACnet[®] interface option on the ECLYPSE controller
- Wireless fixture embedded control and occupancy/ daylighting sensor options available, please see the fixture specification sheet
- nLight enabled fixtures comply with monitoring and configuration requirements of Luminaire Level Lighting Controls (LLLC) (C405.2)
- For emergency lighting control use a power pack with ER/EM option or nLight Enabled Fixture with emergency option

Note: Contact your local lighting agent for more information on nLight enabled fixtures. nLight enabled fixtures provide Luminaire Level Lighting Controls (LLLC), as specified in the WSEC 2018 CODE.

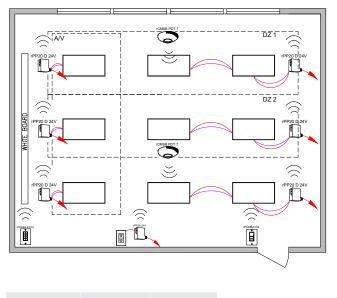
CLASSROOM with 0-10V Dimming Fixtures

Wired



CAT-5e Cable Line Voltage Wires Line Power Feed 0-10V Wires

Wireless



Line Voltage Wires Line Power Feed

0-10V Wires

Bill of Materials

Symbol	Qty	Product #	Description
	6	nPP16 D EFP	Relay Module with 0-10V Dimming Output
	1	nPODMA DX	On/Off, Raise/Lower WallPod
	1	nWV PDT 16	Dual Technology Wide View Occupancy Sensor
	1	nPODMA 4S DX	Teacher Station — 4 Scene Control with Master On/Off & Raise/Lower
\bigcirc	1	nCM ADCX DZ RJB	Dual Zone Daylight Sensor
	1	nPP20 PL	Plug Load Relay Pack

Bill of Materials

Manual Control:

entire room

preset scenes

Master on/off & raise/

Teacher station with 4

lower control of

Symbol	Qty	Product #	Description
Ĺ,	6	rPP20 D 24V EFP G2	Relay Pack with 0-10V Dimming Output
°	1	rPODBA DX G2	Battery Powered, On/Off, Raise/Lower WallPod
	2	rCMSB PDT 7 G2	Battery Powered Occupancy and Daylight Sensor
H	1	rPODBA 4S DX G2	Teacher Station — Battery Powered 4 Scene Control with Master On/Off & Raise/Lower
	1	rPP20 24V EFP G2	Plug Load Relay Pack

/ OPERATIONAL DETAILS:

Light Fixtures:

- All fixtures are dimmable
- Each row can be controlled independently
- Maximum level can be task tuned to any percentage via programming

Occupancy Control: Dayli

- Fixtures must be turned on manually (or optionally can be configured to come on
- automatically to 50%)Fixtures automatically turn off when room becomes vacant
- Plug load turns on automatically

Daylight Control:

- Smooth continuous dimming
- Daylight zones defined by rows
- Not required for areas without windows or that have two or fewer fixtures in the primary and secondary sidelit zones

ADDITIONAL OPTIONS:

- Room can be connected to nLight backbone to enable network control or time schedules (C405.2.2 -Time-Switch Controls), and also qualify for Enhanced Digital Lighting Controls (C406.4)
- HVAC control available through system-wide BACnet[®] interface option on the ECLYPSE controller
- For emergency lighting control use a power pack with ER/EM option or nLight Enabled Fixture with emergency option

WSEC 2018: nLight Applications Guide

Wireless

Line Voltage Wires

å

Ì

Manual Control:

On/off & raise/lower

control of fixtures

0

Bill of Materials

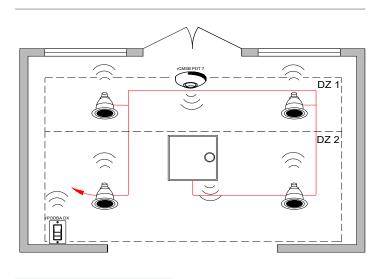
4

1

1

1

Line Power Feed



Bill of Materials

Line Voltage Wires

CAT-5e Cable

Symbol	Qty	Product #	Description
â	4	See Notes	nLight Wired Enabled Downlight
0	1	See Notes	nLight Wired Enabled Troffer with Sensor Option
	1	nPODMA DX	On/Off, Raise/Lower WallPod
\bigcirc	1	nCM ADCX DZ RJB	Dual Zone Daylight Sensor

occupied

Fixtures automatically

turn off when room

becomes vacant

Line Power Feed

OPERATIONAL DETAILS:

Light Fixtures:

- All fixtures are dimmable
 Fixtures automatically
- Maximum level can be task tuned to
- any percentage via programming

Occupancy Control: Daylight Control:

- Fixtures automatically Smooth continuous dimming
 - Custom grouping of fixtures into separate daylight zones (max number zones = number of fixtures)
 - Not required for areas without windows or that have two or fewer fixtures in the primary and secondary sidelit zones

ADDITIONAL OPTIONS:

rPODBA DX G2

rCMSB PDT 7 G2

See Notes

See Notes

 Room can be connected to nLight backbone to enable network control or time schedules (C405.2.2 - Time-Switch Controls), and also qualify for Enhanced Digital Lighting Controls (C406.4)

nLight AIR Enabled Downlight

nLight AIR Enabled Troffer

Battery Powered Occupancy and Daylight Sensor

with Sensor Option Battery Powered, On/Off,

Raise/Lower WallPod

- HVAC control available through system-wide BACnet[®] interface option on the ECLYPSE controller
- Wireless fixture embedded control and occupancy/ daylighting sensor options available, please see the fixture specification sheet
- nLight enabled fixtures comply with monitoring and configuration requirements of Luminaire Level Lighting Controls (LLLC) (C405.2)
- For emergency lighting control use a power pack with ER/EM option or nLight Enabled Fixture with emergency option

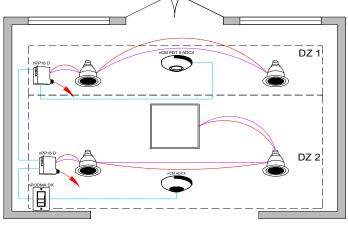
Note: Contact your local lighting agent for more information on nLight enabled fixtures. nLight enabled fixtures provide Luminaire Level Lighting Controls (LLLC), as specified in the WSEC 2018 CODE.

Wired

LOBBY with 0-10V Dimming Fixtures

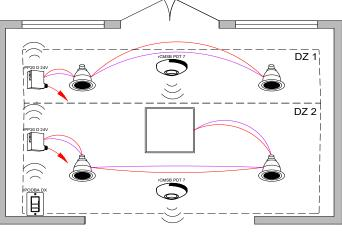
Wired

Wireless



CAT-5e Cable

Line Voltage Wires Line Power Feed 0-10V Wires



Line Voltage Wires Line Power Feed

2

1

2

Bill of Materials

 \bigcap

Ê

6

Manual Control:

On/off & raise/lower

control of fixtures

0-10V Wires

rPP20 D 24V EFP G2

rPODBA DX G2

rCMSB PDT 7 G2

Bill of Materials

Symbol	Qty	Product #	Description
Ē,	2	nPP16 D EFP	Relay Pack with 0-10V Dimming Output
ů,	1	nPODMA DX	On/Off, Raise/Lower WallPod
	1	nCM PDT 9 ADCX	Occupancy and Daylight Sensor
	1	nCM ADCX RJB	Daylight Sensor

Occupancy Control:

occupied

go to full bright when

Fixtures automatically

turn off when room

becomes vacant

| OPERATIONAL DETAILS:

Light Fixtures:

- All fixtures are dimmable
 Fixtures automatically
- Maximum level can be
- task tuned to any percentage via programming

Daylight Control:

- Smooth continuous dimming
- Daylight zones defined by relay module wiring
- Not required for areas without windows or that have two or fewer fixtures in the primary and secondary sidelit zones

ADDITIONAL OPTIONS:

 Room can be connected to nLight backbone to enable network control or time schedules (C405.2.2 -Time-Switch Controls), and also qualify for Enhanced Digital Lighting Controls (C406.4)

Relay Pack with 0-10V

Raise/Lower WallPod Battery Powered Occupancy

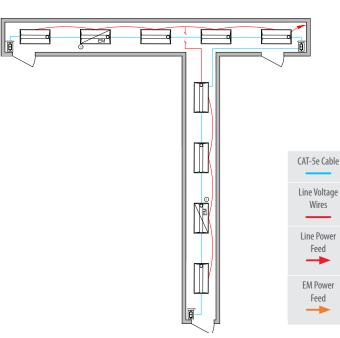
and Daylight Sensor

Dimming Output Battery Powered, On/Off,

- HVAC control available through system-wide BACnet[®] interface option on the ECLYPSE controller
- For emergency lighting control use a power pack with ER/EM option or nLight Enabled Fixture with emergency option

CORRIDOR with nLight Enabled Fixtures

Wired



O Some nLight enabled EM fixtures require a normal sense line connection. Wiring shown assumes battery backup emergency option. See fixture spec sheets for details.

Bill of Materials

Symbol	Qty	Product #	Description
	7	See Note	nLight Wired Enabled Troffer with Sensor Option
	2	See Note	nLight Wired Enabled Troffer with Battery Option and Sensor Option
	3	nPODMA	On/Off WallPod

/ OPERATIONAL DETAILS:

Light Fixtures:

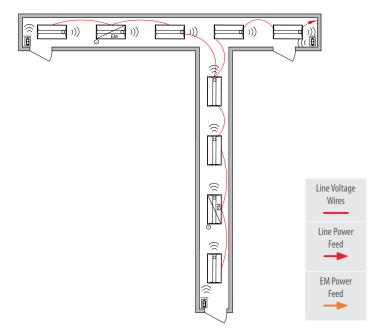
- All fixtures are dimmableAll fixtures are controlled together
- or independently Maximum level can be task
- tuned to any percentage via programming

Occupancy Control:

- Fixtures automatically go to full
- Fixtures automatically go to har bright when occupiedFixtures automatically turn off or optionally can be configured
- to drop to low dim setting when space becomes vacant

Note: Contact your local lighting agent for more information on nLight enabled fixtures. nLight enabled fixtures provide Luminaire Level Lighting Controls (LLLC), as specified in the WSEC 2018 CODE.

Wireless



O Some nLight enabled EM fixtures require a normal sense line connection. Wiring shown assumes battery backup emergency option. See fixture spec sheets for details.

Bill of Materials

Manual Control:

On/off control of fixtures

Symbol	Qty	Product #	Description
	7	See Note	nLight AIR Enabled Troffer with Sensor Option
	2	See Note	nLight AIR Enabled Troffer with Battery Option and Sensor Option
	3	rPODBA G2	Battery Powered, On/Off, WallPod

ADDITIONAL OPTIONS:

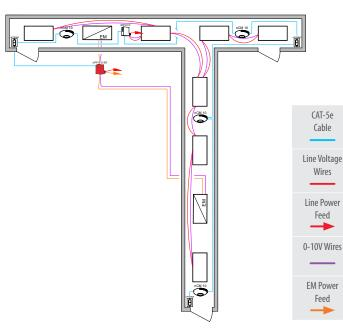
- Room can be connected to nLight backbone to enable network control or time schedules (C405.2.2 -Time-Switch Controls), and also qualify for Enhanced Digital Lighting Controls (C406.4)
- HVAC control available through system-wide BACnet[®] interface option on the ECLYPSE controller
- Wireless fixture embedded control and occupancy/ daylighting sensor options available, please see the fixture specification sheet
- nLight enabled fixtures comply with monitoring and configuration requirements of Luminaire Level Lighting Controls (LLLC) (C405.2)

CORRIDOR with 0-10V Dimming Fixtures

1

Wired





CAT-Se Cable e Voltage Wires ne Power Feed MPower Feed

Bill of Materials

Symbol	Qty	Product #	Description
	1	nPP16 D EFP	Relay Pack with 0-10V Dimming Output
	1	nPP16 D ER EFP	Emergency Relay Pack with 0-10V Dimming Output
	4	nCM 10 RJB	Occupancy Sensor
Ê	3	nPODMA	On/Off WallPod

Bill of Materials

Manual Control:

On/off control of fixtures

Symbol	Qty	Product #	Description
	1	rPP20 D 24V EFP G2	Relay Pack with 0-10V Dimming Output
	1	rPP20 D 24V EM EFP G2	Emergency Relay Pack with 0-10V Dimming Output
	4	rCMSB PDT 7 G2	Battery Powered Occupancy Sensor
È	3	rPODBA G2	Battery Powered, On/Off, WallPod

OPERATIONAL DETAILS:

Light Fixtures:

 All fixtures are dimmable
 Maximum level can be task tuned to any percentage via programming

Occupancy Control:

- Fixtures automatically go to full bright when occupiedFixtures automatically turn off
 - or optionally can be configured to drop to low dim setting when space becomes vacant

ADDITIONAL OPTIONS:

- Room can be connected to nLight backbone to enable network control or time schedules (C405.2.2 -Time-Switch Controls), and also qualify for Enhanced Digital Lighting Controls (C406.4)
- HVAC control available through system-wide BACnet[®] interface option on the ECLYPSE controller
- For emergency lighting control use a power pack with ER/EM option or nLight Enabled Fixture with emergency option

PUBLIC RESTROOM with nLight Enabled Fixtures

Wired

ġ G

① Some nLight enabled EM fixtures require a normal sense line connection. Wiring shown assumes battery backup emergency option. See fixture spec sheets for details.



Bill of Materials

Symbol	Qty	Product #	Description
	2	See Note	nLight Wired Enabled Troffer with Sensor Option
	2	See Note	nLight Wired Enabled Troffer with Battery Option and Sensor Option
0 0	2	nPODMA DX	On/Off, Raise/Lower WallPod

OPERATIONAL DETAILS:

Light Fixtures:

- All fixtures are dimmable
- All fixtures are controlled together or independently (per room)
- Maximum level can be task tuned to any percentage via programming

Occupancy Control: Manual Control:

Fixtures automatically go to

come on automatically to 50%)

or optionally can be configured

to drop to low dim setting when

Fixtures automatically turn off

space becomes vacant

- On/off & raise/lower control full bright when occupied (or of fixtures optionally can be configured to
 - If switch poses safety concerns, optionally can be programmed for "on only"
- Raise/Lower WallPod

ADDITIONAL OPTIONS:

 Room can be connected to nLight backbone to enable network control or time schedules (C405.2.2 -Time-Switch Controls), and also qualify for Enhanced Digital Lighting Controls (C406.4)

nLight AIR Enabled Troffer

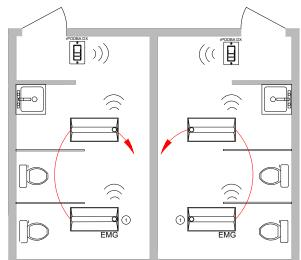
with Sensor and EM Option Battery Powered, On/Off,

with Sensor Option nLight AIR Enabled Troffer

- HVAC control available through system-wide BACnet[®] interface option on the ECLYPSE controller
- Fixture embedded control and occupancy/ daylighting sensor options available, please see the fixture specification sheet
- nLight enabled fixtures comply with monitoring and configuration requirements of Luminaire Level Lighting Controls (LLLC) (C405.2)

Note: Contact your local lighting agent for more information on nLight enabled fixtures. nLight enabled fixtures provide Luminaire Level Lighting Controls (LLLC), as specified in the WSEC 2018 CODE.

Wireless



(1) Some nLight enabled EM fixtures require a normal sense line connection. Wiring shown assumes battery backup emergency option. See fixture spec sheets for details.

Line Voltage Wires	Line Power Feed

2

2

2

See Note

See Note

rPODBA DX G2

Bill of Materials

Ì

PUBLIC RESTROOM with 0-10V Dimming Fixtures

Wired

CAT-5e Cable	0-10V Wires	Line Voltage Wires	Line Power Feed	EM Power Feed
			-	\rightarrow

Bill of Materials

Symbol	Qty	Product #	Description
	2	nPP16 D EFP	Relay Pack with 0-10V Dimming Output
	2	nPP16 D ER EFP	Emergency Module with 0-10V Dimming Output
¢	2	nPODMA DX	On/Off & Raise/Lower WallPod
	2	nCM PDT 9 RJB	Occupancy Sensor

/ OPERATIONAL DETAILS:

Light Fixtures:

- All fixtures are dimmable
- All fixtures are controlled together or independently
- (per room)Maximum level can be task tuned to any percentage via programming

Occupancy Control:

- Fixtures automatically go to full bright when occupied (or optionally can be configured to come on automatically to 50%)
- Fixtures automatically turn off or optionally can be configured to drop to low dim setting when space becomes vacant

Manual Control:

- On/off & raise/lower control of fixtures
- If switch poses safety concerns, optionally can be programmed for "on only"

Bill of Materials

2

2

2

2

 \square

İ

6

ADDITIONAL OPTIONS:

 Room can be connected to nLight backbone to enable network control or time schedules (C405.2.2 - Time-Switch Controls), and also qualify for Enhanced Digital Lighting Controls (C406.4)

Relay Pack with 0-10V

Emergency Relay Pack with

0-10V Dimming Output Battery Powered, On/Off &

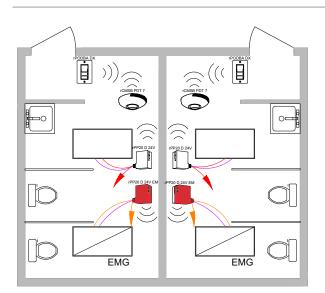
Raise/Lower WallPod Battery Powered

Occupancy Sensor

Dimming Output

- HVAC control available through system-wide BACnet[®] interface option on the ECLYPSE controller
- Wireless fixture embedded control and occupancy/ daylighting sensor options available, please see the fixture specification sheet
- For emergency lighting control use a power pack with ER/EM option or nLight Enabled Fixture with emergency option

Wireless



0-10V Wires	Line Voltage Wires	Line Power Feed	EM Power Feed
		-	-

rPP20 D 24V EFP G2

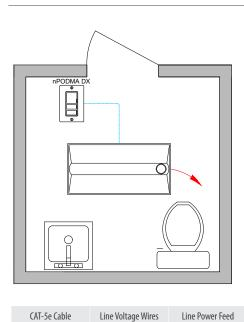
rPP20 D 24V EM

rPODBA DX G2

rCMSB PDT 7 G2

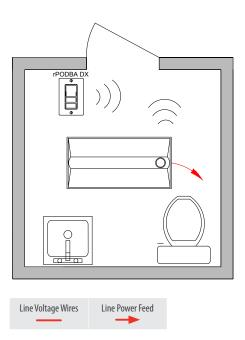
EFP G2

PRIVATE / SINGLE RESTROOM with nLight Enabled Fixture



CAT-5e Cable Line Voltage Wires

Wireless



Bill of Materials

Symbol	Qty	Product #	Description
	1	See Note	nLight Wired Enabled Troffer with Sensor Option
i III.	1	nPODMA DX	On/Off, Raise/Lower WallPod

Bill of Materials

Symbol	Qty	Product #	Description
	1	See Notes	nLight AIR Enabled Troffer with Sensor Option
	1	rPODBA DX G2	Battery Powered, On/Off, Raise/ Lower WallPod

/ OPERATIONAL DETAILS:

- **Light Fixtures:**
- All fixtures are dimmable
- Maximum level can be task tuned to any percentage via progrmamming

Occupancy Control:

 Fixtures automatically go to full bright when occupied (or optionally can be configured to come on automatically to 50%) Fixtures automatically turn off or optionally can be configured

to drop to low dim setting when

space becomes vacant

- **Manual Control:**
- On/off & raise/lower control of fixtures
- If switch poses safety concerns, optionally can be programmed for "on only"

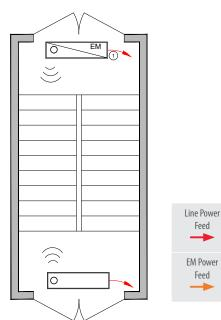
ADDITIONAL OPTIONS:

- Room can be connected to nLight backbone to enable network control or time schedules (C405.2.2 -Time-Switch Controls), and also qualify for Enhanced Digital Lighting Controls (C406.4)
- HVAC control available through system-wide BACnet® interface option on the ECLYPSE controller
- Wireless fixture embedded control and occupancy/ daylighting sensor options available, please see the fixture specification sheet
- nLight enabled fixtures comply with monitoring and configuration requirements of Luminaire Level Lighting Controls (LLLC) (C405.2)
- For emergency lighting control use a power pack with ER/EM option or nLight Enabled Fixture with emergency option

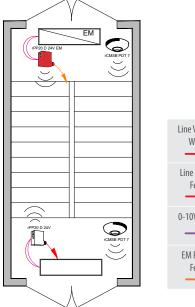
Note: Contact your local lighting agent for more information on nLight enabled fixtures. nLight enabled fixtures provide Luminaire Level Lighting Controls (LLLC), as specified in the WSEC 2018 CODE.

Wired

Wireless with nLight Enabled Fixtures



Wireless with 0-10V Dimming Fixtures



Line Voltage Wires Line Power Feed 0-10V Wires **EM Power** Feed

(1) Some nLight enabled EM fixtures require a normal sense line connection. Wiring shown assumes battery backup emergency option. See fixture spec sheets for details.

Bill of Materials

Symbol	Qty	Product #	Description
0	1	See Note	nLight AIR Enabled Fixture with Sensor Option
	1	See Note	nLight AIR Enabled Fixture with Sensor and EM Option

Bill of Materials

Symbol	Qty	Product #	Description
	1	rPP20 D 24V EFP G2	Relay Pack with 0-10V Dimming Output
	1	rPP20 D 24V EM EFP G2	Emergency Relay Pack with 0-10V Dimming Output
	2	rCMSB PDT 7 G2	Battery Powered Occupancy Sensor

ADDITIONAL OPTIONS:

OPERATIONAL DETAILS:

Light Fixtures:

- All fixtures are dimmable
- Maximum level can be task tuned to any percentage via programming

the WSEC 2018 CODE.

Occupancy Control:

Fixtures automatically turn off

or optionally can be configured

to drop to low dim setting when space becomes vacant

bright when occupied

Note: Contact your local lighting agent for more information on nLight enabled fixtures. nLight enabled fixtures provide Luminaire Level Lighting Controls (LLLC), as specified in

Manual Control: Fixtures automatically go to full

- Safety may preclude the use of a manual control in these areas
- Digital Lighting Controls (C406.4) HVAC control available through system-wide BACnet® interface option on the ECLYPSE controller

enable network control or time schedules (C405.2.2 -

Time-Switch Controls), and also qualify for Enhanced

• Room can be connected to nLight backbone to

- Wireless fixture embedded control and occupancy/ daylighting sensor options available, please see the fixture specification sheet
- nLight enabled fixtures comply with monitoring and configuration requirements of Luminaire Level Lighting Controls (LLLC) (C405.2)
- For emergency lighting control use a power pack with ER/EM option or nLight Enabled Fixture with emergency option

D

.

D

D

D

Daylight Control:

daylight present

Daylight responsive controls

lights to full off when adequate

Not required for spaces without

fewer fixtures in the primary and

skylights or that have two or

secondary sidelit zones

Low Voltage Wires

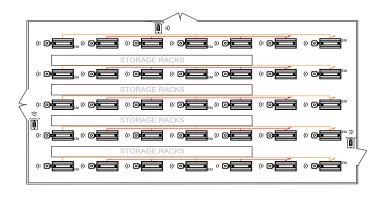
Wireless with nLight Enabled Fixtures



ī

000

j j





Bill of Materials

Symbol	Qty	Product #	Description
	20	See Note	nLight AIR Enabled High Bay Fixture with Sensor Option
	15	See Note	nLight AIR Enabled High Bay Fixture with Sensor and EM Option
	3	rPODBA 2P G2	Battery Powered, 2-Pole, On/Off WallPod

/ OPERATIONAL DETAILS:

Light Fixtures:

- All fixtures are dimmable
- Maximum level can be task tuned to any percentage via programming

Occupancy Control:

- Fixtures automatically go to full bright when occupied
 Fixtures automatically turn off or optionally can
- be configured to drop to low dim setting when space becomes vacant

Bill of Materials

Ö

0-10V Wires

. ×

Symbol	Qty	Product #	Description
	6	rPP20 D 24V EFP G2	Relay Pack with 0-10V Dimming Output
	6	rPP20 D 24V EM EFP G2	Emergency Relay Pack with 0-10V Dimming Output
	3	rPODBA 2P G2	Battery Powered, 2-Pole, On/Off WallPod
	12	rCMS 6 G2	Occupancy Sensor

Line Voltage Wires

ADDITIONAL OPTIONS:

 Room can be connected to nLight backbone to enable network control or time schedules (C405.2.2 - Time-Switch Controls), and also qualify for Enhanced Digital Lighting Controls (C406.4)

« 🚺

-

-

Line Power Feed

(¢]

ICMS 6

Ě

. .

- -

CMS

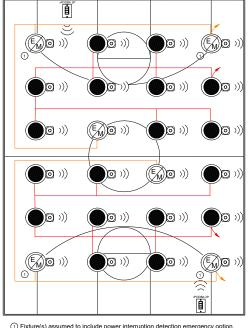
Ě.

EM Power Feed

- HVAC control available through system-wide BACnet[®] interface option on the ECLYPSE controller
- Wireless fixture embedded control and occupancy/ daylighting sensor options available, please see the fixture specification sheet
- nLight enabled fixtures comply with monitoring and configuration requirements of Luminaire Level Lighting Controls (LLLC) (C405.2)

Note: Contact your local lighting agent for more information on nLight enabled fixtures. nLight enabled fixtures provide Luminaire Level Lighting Controls (LLLC), as specified in the WSEC 2018 CODE.

Wireless with nLight Enabled Fixtures



Fixture(s) assumed to include power interruption detection emergency option. For battery backup option, no dedicated EM circuit necessary.

Line Voltage Wires	Line Power Feed	EM Power Feed

Bill of Materials

Symbol	Qty	Product #	Description
۵	18	See Notes	nLight AIR Enabled Fixture with Sensor Option
(ja	6	See Notes	nLight AIR Enabled Fixture with Sensor and EM Optior
	2	rPODBA 2P G2	Battery Powered, 2-Pole, On/Off WallPod

/ OPERATIONAL DETAILS:

Light Fixtures:

- All fixtures are dimmable
- Maximum level can be task tuned to any percentage via programming

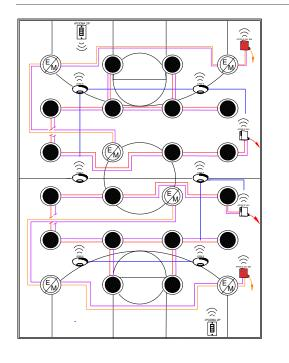
Occupancy Control:

- Fixtures automatically go to full bright when occupied
- Fixtures automatically turn off or optionally can be configured to drop to low dim setting when space becomes vacant

Daylight Control:

- Daylight responsive controls lights to full off when adequate daylight present
- Not required for spaces without skylights or that have Itwo or fewer fixtures in the primary and secondary sidelit zones

Wireless with 0-10V Dimming Fixtures



Low Voltage Wires	0-10V Wires	Line Voltage Wires	Line Power Feed	EM Power Feed
			-	

Bill of Materials

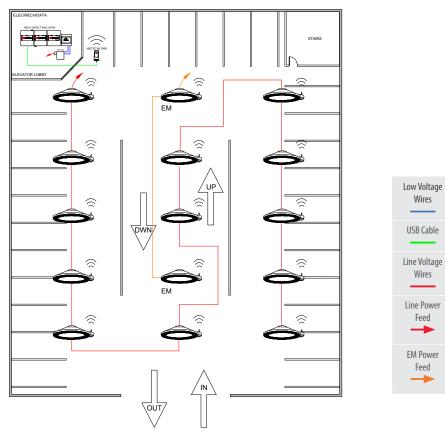
Symbol	Qty	Product #	Description
	2	rPP20 D 24V EFP G2	Relay Pack with 0-10V Dimming Output
	2	rPP20 D 24V EM EFP G2	Emergency Relay Pack with 0-10V Dimming Output
	2	rPODBA 2P G2	Battery Powered, 2-Pole, On/Off WallPod
	6	rCMS 6 G2	High Bay Occupancy Sensor

ADDITIONAL OPTIONS:

- Room can be connected to nLight backbone to enable network control or time schedules (C405.2.2 - Time-Switch Controls), and also qualify for Enhanced Digital Lighting Controls (C406.4)
- HVAC control available through system-wide BACnet[®] interface option on the ECLYPSE controller
- Wireless fixture embedded control and occupancy/daylighting sensor options available, please see the fixture specification sheet
- nLight enabled fixtures comply with monitoring and configuration requirements of Luminaire Level Lighting Controls (LLLC) (C405.2)

Note: Contact your local lighting agent for more information on nLight enabled fixtures. nLight enabled fixtures provide Luminaire Level Lighting Controls (LLLC), as specified in the WSEC 2018 CODE.

Wireless Parking Garage



⑦ Fixture(s) assumed to include power interruption detection emergency option For battery backup option, no dedicated EM circuit necessary.

Bill of Materials

Symbol	Qty	Product #	Description		
ô	13	See Note	nLight AIR Enabled Canopy Fixture with Sensor Option		
ô	2	See Note	nLight AIR Enabled Canopy Fixture with Sensor and EM Option		
	1	nECY	nLight ECLYPSE Network System Controller		
Ģ	1	nECYD NLTAIR G2	nLight AIR Adapter		

OPERATIONAL DETAILS:

Light Fixtures:

- All fixtures are dimmable
- All fixtures can be controlled together or independently
- Maximum level can be task tuned to any percentage via programming

Occupancy Control:

- Fixtures automatically go to full bright when occupied
- Fixtures automatically turn off or optionally can be configured to drop to low dim setting when space becomes vacant

Daylight Control:

- Daylight responsive controls lights to full off when adequate daylight present
- Wireless fixture embedded control and occupancy/daylighting sensor options available, please see the fixture specification sheet

Devices can be connected to nLight backbone for enabled network control or time-switch

control (C405.2.2.1). GFXK option can be added

to nLight ECLYPSE to provide manual override

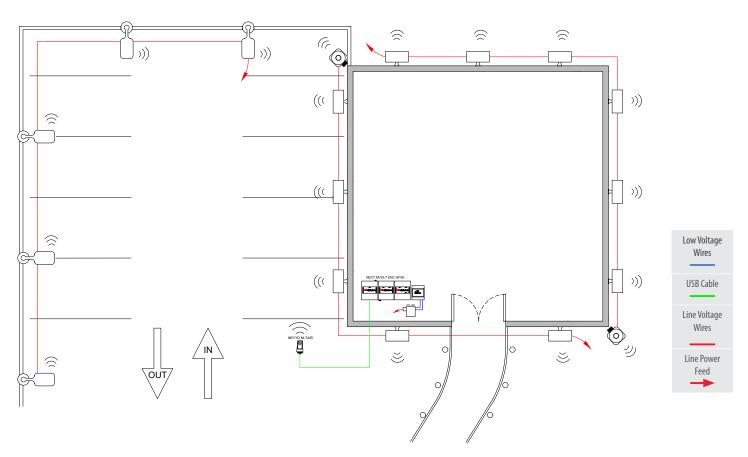
ADDITIONAL OPTIONS:

(C405.2.2.1.5).

 nLight enabled fixtures comply with monitoring and configuration requirements of Luminaire Level Lighting Controls (LLLC) (C405.2)

Note: Contact your local lighting agent for more information on nLight enabled fixtures. nLight enabled fixtures provide Luminaire Level Lighting Controls (LLLC), as specified in the WSEC 2018 CODE.

Wireless Site Lighting



Bill of Materials

Symbol	Qty	Product #	Description	
¢-	5	See Note	nLight AIR Enabled Area Fixture	
	5	See Note	nLight AIR Enabled Wall Mount	
	1	nECY	nLight ECLYPSE Network System Controller nLight AIR Adapter	
Ģ	1	nECYD NLTAIR G2		
\bigcirc	2	rSBOR	nLight AIR Sensor and Wireless Repeater	

Daylight Control:

daylight present

Daylight responsive controls

lights to full off when adequate

/ OPERATIONAL DETAILS:

Light Fixtures:

- All fixtures are dimmable
- All fixtures can be controlled together or independently
- Maximum level can be task tuned to any percentage via programming

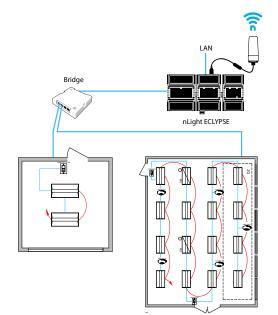
Occupancy Control:

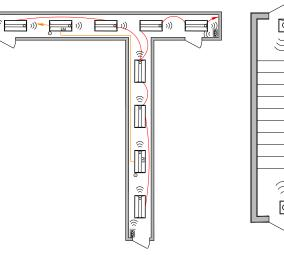
- Fixtures automatically go to full bright when occupied
 - Fixtures automatically turn off or optionally can be configured to drop to low dim setting when space becomes vacant
 - Fixture zones respond uniformally, including response to space-wide broadcasts


Note: Contact your local lighting agent for more information on nLight enabled fixtures.nLight enabled fixtures provide Luminaire Level Lighting Controls (LLLC), as specified in the WSEC 2018 CODE.

ADDITIONAL OPTIONS:

- Devices can be connected to nLight backbone for enabled network control or time schedules for facade and landscape lighting shutoff (C405.2.6.2), lighting setback (C405.2.6.3), & exterior time-switch control (C405.2.6.4). GFXK option can be added to nLight ECLYPSE to provide manual override (C405.2.5).
- Wireless fixture embedded control and occupancy/daylighting sensor options available, please see the fixture specification sheet







Bill of Materials

Symbol	Qty	Product #	Description
	1	nBRG 8 KIT	8-Port Backbone Bridge
			nLight ECLYPSE Network System Controller and Optional BMS Interface
Ļ	1	nECYD NLTAIR G2	nLight AIR Adapter

Programmable Time Clock Control:

Although not pictured within each of the individual room design guides, each nLight controlled space can be connected via an nLight backbone to create a networked nLight lighting control system capable of meeting the requirements of WSEC 2018 Provision C405.2.2.1, Time-Switch Controls. A networked system also enables astronomical time clock control.

APPENDIX B: Requirements Overview

	Control Requirement	Code Provision	nLight Solution Details			
		C405.2.3	nLight WallPod devices provide a user with local control of lighting within an nLight controlled space. WallPods are available in multiple styles – each with varying features and user experiences.			
			Push-Button WallPod	Graphic WallPod*		
	Manual Control (Local Switch)		nPODMA Series	nLight UNITOUCH Touchscreen Wall Switch		
			Traditional tactile buttons and LED user feedback.	Full-color touch screen provides a sophisticated look and feel.		
			Individual nLight control groups (i.e.: rooms) can be easily networked together across an entire building simply by connecting them into a "backbone" made up of one or more nLight bridge devices and/or nLight AIR adapters and an nLight ECLYPSE system controller. The system controller provides programmable time clock functionality for an nLight network as well as interfaces to the SensorView suite of web-based software applications (via an Ethernet LAN / WAN connection).			
ontrol	Time-Switch Controls	C405.2.2.1	Network System Controller			
Shut-Off Control	and Exterior Lighting Control (via System Controller)	C405.2.6.1 C405.2.6.2 C405.2.6.3 C405.2.6.4	Network System Controller			
			Additional benefits of installing an nLight backbone include remote status monitoring, system-wide configuration changes, and BMS interface capability.			
	Full Auto-Off via Occupancy Sensor	C405.2.1.1.1	nLight occupancy sensors utilize 100% digital passive infrared (PIR) detection, come in several mounting styles, and offer multiple coverage patte options. Additionally, nLight sensors are available with patented Microphonics [™] dual technology detection for rooms with obstructions. Configuri for full off vs. partial off control is done with system programming.			
		C405.2.1.1.2	360° Occupancy Sensor	120° WideView Corner Sensor*		
	Manual On, Auto-On <=50%, Full Automatic On		nCM Series rCMS Series rCMSB Series	nWV Series		
			Surface mounts to ceiling tiles or sheetrock/plaster.	Directly mounts in corner or to ceiling via repositionable ceiling bracket.		
	Light- Reduction C405.2 Controls		nLight provides multiple options for controlling continuous dimming luminaires. This allows spaces with several lighting types and technologies to be controlled together and with a common user experience.			
		C405.2.3.1	nLight Enabled Acuity Brands Fixtures	Dimming Relay Packs		
Light Level Control				nPP16 Series rPP20 Series		
			Acuity Brands offers a wide variety of LED fixtures with factory installed integrated nLight controls that provide smooth continuous dimming.	nLight dimming relay enable control of any 0-10VDC dimmable LED luminaire.		
			nLight offers standalone daylight harvesting sensors as well as occupancy sensors with integrated daylight harvesting. Sensors are available in various housings and provide continuous dimming control of any/all networked nLight enabled fixtures or dimming relay packs, each capable of being its own daylight zone.			
	Daylight- Responsive	C405.2.4 C405.2.4.1	Ceiling Mount Dimming Photocell	Recessed Mount Dimming Photocell*		
	Controls		nCM Series rCMSB Series	nRM Series		

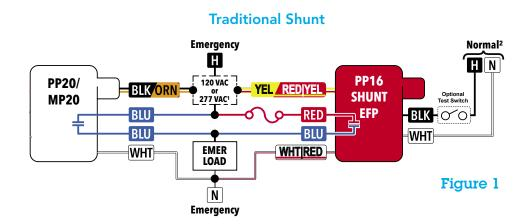
*Available with nLight Wired products only.

Note: This summary is for general information purposes only and is provided without any warranty as to accuracy, completeness, or otherwise. The user should read the applicable code sections for more complete and detailed descriptions of code requirements and exceptions and should consult with a professional engineering or other competent advisor before making any decision or taking any action based on this summary.

2018 WSEC and Emergency Lighting

The nLight platform offers flexible, UL924 compliant control of emergency lighting. It addresses the needs of conventional projects that use extra wiring to charge battery packs inside of fixtures or to tell control devices to enter an emergency state when normal power is lost. Traditional lighting controls would make use of a shunt device in addition to a lighting control device (Figure 1). nLight consolidates the shunt device and lighting control device into a single digital device, which reduces installation and maximizes control (Figure 2). Wireless products also offer power interruption detection to initiate emergency control when normal power is lost. This modern method removes the need for extra wiring, further reducing the cost of installing emergency controls without sacrificing the intelligence and configurability that is expected from nLight devices (Figure 3).

Generally speaking, lighting that is normally on during occupied periods, normally dimmed or off during unoccupied periods, and also used to provide for egress during emergency power conditions should be controlled in compliance with C405.2. nLight features various UL924 listed options that can be specified to provide both lighting control in compliance with WSEC and emergency operation in compliance with locally enforced fire codes.



Single Phase with Normal Power Sense

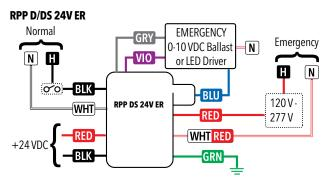


Figure 2

Single Phase with Power Interuption Detection

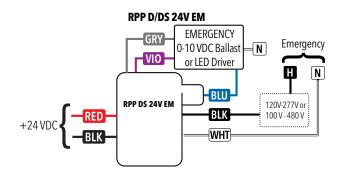


Figure 3

nLight Enabled Fixtures

Acuity Brands offers the industry's broadest portfolio of controls enabled fixtures. Please scan the QR code to see the current nLight enabled fixtures.



nLight AIR Enabled Luminaires



```
nLight Wired Enabled Luminaires
```

Mobile Apps

Quick and Easy Lighting Configuration and Control In the Palm of Your Hand







nLight BLE Radio Module

nLight wired uses the nIO BT (Bluetooth[®] Low Energy radio module) to communicate with the nConfig app to modify the settings and operation of the devices in an nLight zone.

The Bluetooth[®] word mark and logos are registered trademarks owned by Bluettoth SIG, Inc. and any use of such marks by Acuity Brands Lighting is under license.



nConfig™

The nConfig mobile app is for nLight wired controls startups. It's a quick and easy alternative to SensorView software for smaller projects and simple programming.

nLight AIR



CLAIRITY[™] Plus

The CLAIRITY Plus mobile app allows you to start up, configure and troubleshoot nLight AIR wireless controls from a compatible smartphone or tablet.



Additional Resources

Acuity Controls Typical Layout Drawings

https://www.acuitybrands.com/resources/tools-and-documents/typicals

Use the Following Sections of the WSEC 2018 Code as Reference:

Section C405.2.1.1	-	Full Auto-Off via Occupancy Sensor
Section C405.2.1.1.2	-	Manual-On or Partial-On
Section C405.2.1.1.2	_	Full Automatic On
Section C405.2.2	-	Programmable Timeclock
Section C405.2.3	-	Manual Control (Local Switch)
Section C405.2.3.1	-	Lighting Reduction Controls
Section C405.2.4	-	Daylight-Responsive Controls
Section C405.2.6	-	Exterior Lighting Controls
Section C406.4	_	Enhanced Digital Lighting Controls

Explore Acuity Academy

Acuity Academy provides educational resources for individuals wanting to expand their lighting, controls and building management technical knowledge. On Acuity Academy, you can register for instructor-led classes, take e-learning courses or watch videos and recorded content. <u>https://www.acuitybrands.com/resources/training-and-education</u>

nLight Lighting Controls Platform Page

www.nlightcontrols.com



A+ Certified solutions from Acuity Brands help you quickly and confidently select and implement lighting systems that are both compatible and consistent.

For lighting applications, A+ means verified consistent performance, visual appearance and system interoperability of all luminaires and controls within the certified solutions. For lighting professionals it means confidence that all parts of the lighting system will work together and meet common Acuity Brands specifications.

Go to www.acuitybrands.com/solutions/a-certified or contact your local Acuity Brands representative for more information.

The Bluetooth® word mark and logos are registered trademarks owned by Bluetooth SIG, Inc. and any use of such marks by Acuity Brands Lighting is under license.

